## Speak up to be Safe from Abuse Communication board – general vocabulary

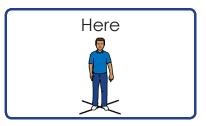
**Instructions -** This communication board set has a picture board, alphabet board and female and male body boards. Place the boards on a flat surface or hold where the person can see it/point to it. The person will point to pictures or letters. If the person cannot point - ask row by row, and then column by column, to find out the message. There is a place to draw/write on the alphabet boards. If you need more words, use the Speak up to be Safe from Abuse Communication Book.



















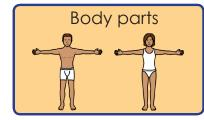











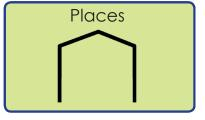






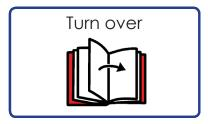


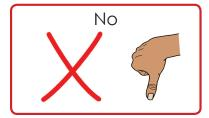





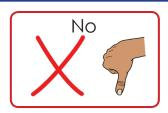
I'll spell it - show me the alphabet board











## **Alphabet Board**

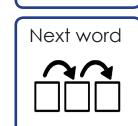


I'll start

again

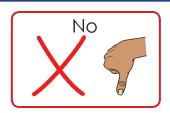
I've made a mistake








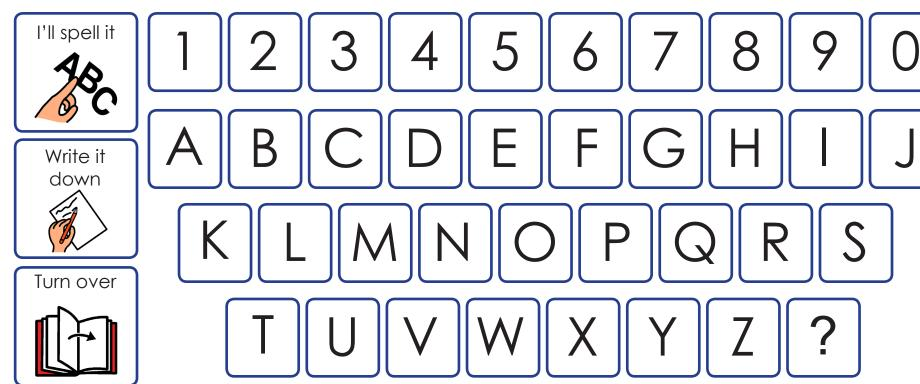
Write or draw here



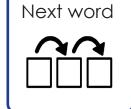
## **Alphabet Board**



I'll start

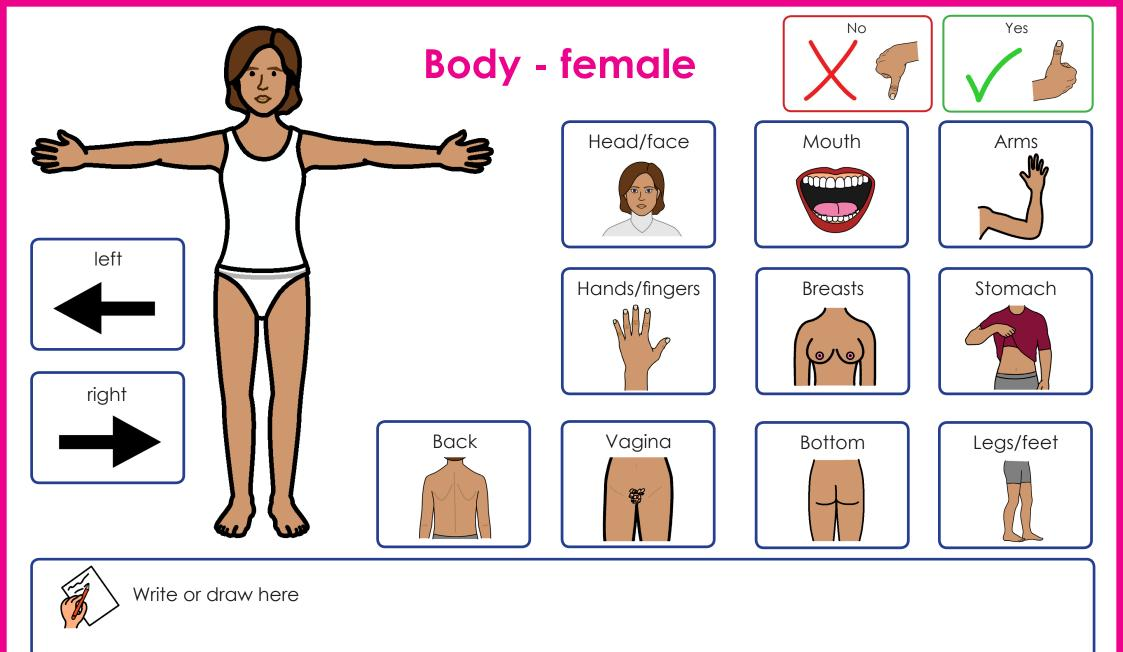


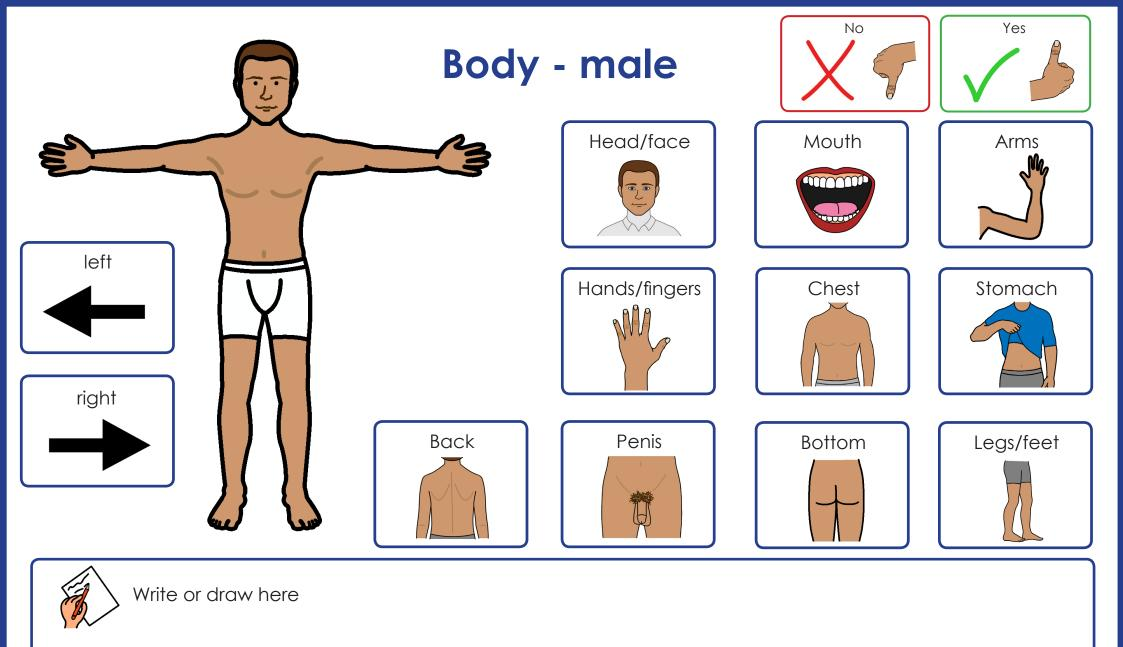






Write or draw here





Produced by Scope's Communication & Inclusion Resource Centre 2016 <a href="https://www.scopevic.org.au">www.scopevic.org.au</a>

Mayer-Johnson LLC a Tobii Dynavox company. All Rights Reserved Worldwide. Used with permission. Boardmaker™ is a trademark of Mayer-Johnson LLC.

The Speak Up to be Safe from Abuse project was supported by the Victorian Government.

